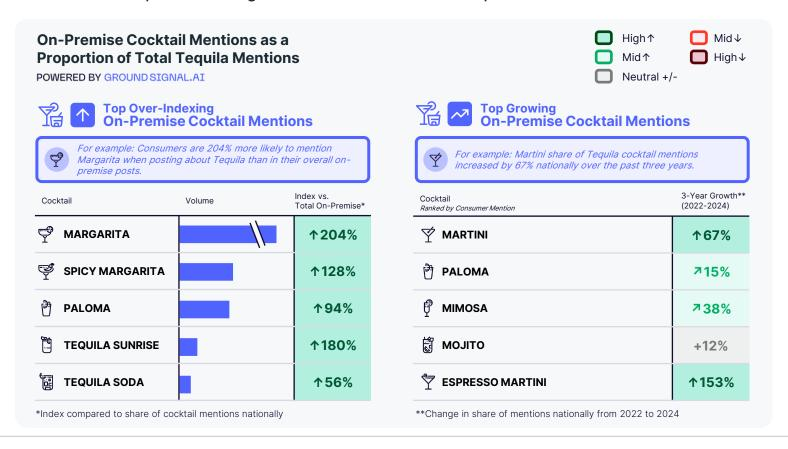


TEQUILA INSIGHTS

NATIONAL



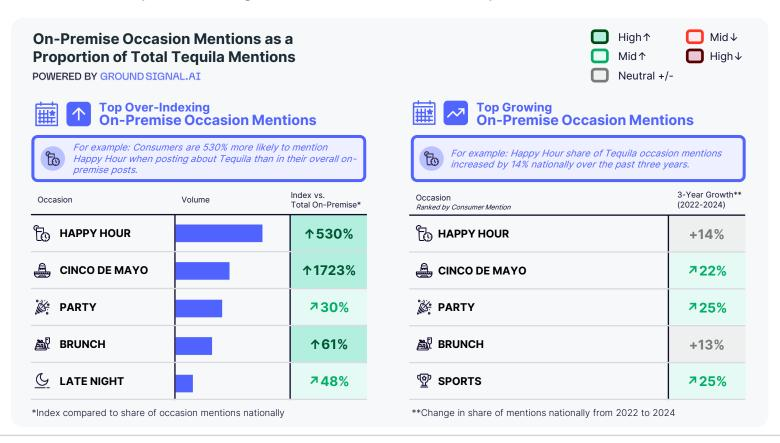
What are the top and trending cocktails associated with Tequila?



What are the top and trending cocktail flavors associated with Tequila?

On-Premise Cocktail Flavor Mentions as a Mid↓ High↑ **Proportion of Total Teguila Mentions** Mid↑ High↓ POWERED BY GROUND SIGNAL.AI Neutral +/-**Top Over-Indexing Top Growing On-Premise Flavor Mentions On-Premise Flavor Mentions** For example: Consumers are 89% more likely to mention Spicy For example: Espresso share of Tequila cocktail flavor mentions when posting about Tequila than in their overall on-premise increased by 143% nationally over the past three years. posts. Index vs. 3-Year Growth** (2022-2024) Volume Flavor Total On-Premise* Ranked by Consumer Mentions ESPRESSO ∯ SPICY 个89% **143%** COCONUT +12% **MANGO** 个119% BLUEBERRY **STRAWBERRY** 749% 727% APPLE **WATERMELON** 720% 个110% **PINEAPPLE** COFFEE 个78% 个58% (A) LYCHEE **PEAR 736%** 个54% *Index compared to share of flavor mentions nationally **Change in share of mentions nationally from 2022 to 2024

What are the top and trending occasions associated with Tequila?



What are the top and trending environments associated with Tequila?

___ Mid↓ On-Premise Environment Mentions as a High↑ **Proportion of Total Tequila Mentions** Mid↑ High↓ POWERED BY GROUND SIGNAL.AI Neutral +/-**Top Over-Indexing Top Growing On-Premise Environment Mentions On-Premise Environment Mentions** For example: Consumers are 262% more likely to mention Patio For example: Dancing share of Tequila environment mentions when posting about Tequila than in their overall on-premise increased by 38% nationally over the past three years. posts. Index vs. 3-Year Growth** Environment Environment Volume Total On-Premise* Ranked by Consumer Mentions (2022 - 2024)**PATIO** 个262% **M** DANCING **738% M** LIVE MUSIC **717% BEACH** +6% **KARAOKE** KARAOKE **124%** 个64% SPEAKEASY **ROOFTOP** 723% **178% WATERFRONT NIGHTCLUB** 719% 个67% **GAMBLING SPEAKEASY** 715% 个163% *Index compared to share of occasion mentions nationally **Change in share of mentions nationally from 2022 to 2024

Which Key Trade Channels (KTCs) are most likely to feature top Tequila mention accounts?

Share of Top Tequila Mention Accounts	
	26%
	5.7%
	4.7%
	3.6%
	1.6%
	1.4%

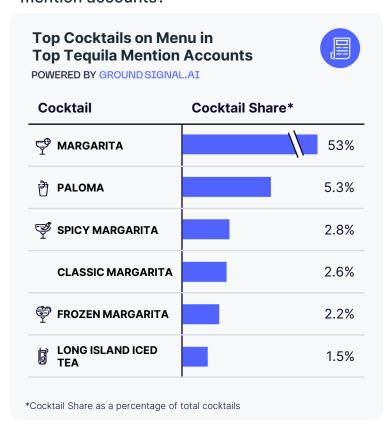


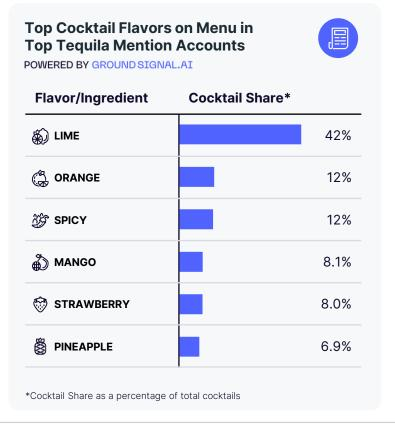
Which KTCs have driven Tequila depletions in top Tequila mention accounts nationally?





Which cocktails and cocktail flavors/ingredients appear most frequently on menus in top Tequila mention accounts?





How are Tequila price tiers performing in terms of sales velocity in top Tequila mention accounts?

